CHAPTERS 1-25

# COLLEGE ACCOUNTING



SLATER

# Prepare, Apply, and Confirm




- Enhanced eText Features—Keep students engaged in learning on their own time, while helping them achieve greater conceptual understanding of course material through author-created solutions videos and opportunities to Try It!
- **Dynamic Study Modules**—Work by continuously assessing student performance and activity, then using data and analytics to provide personalized content in real time to reinforce concepts that target each student's particular strengths and weaknesses.





- Hallmark Features—Personalized Learning Aids, like Help Me Solve This, videos, and instant feedback are available for further practice and mastery when students need the help most!
- **Learning Catalytics**—Generates classroom discussion, guides lecture, and promotes peer-to-peer learning with real-time analytics. Now, students can use any device to interact in the classroom.






• Adaptive Study Plan—Assists students in monitoring their own progress by offering them a customized study plan powered by Knewton, based on Homework, Quiz, and Test results. Includes regenerated exercises with unlimited practice and the opportunity to prove mastery through quizzes on recommended learning objectives.

# with MyAccountingLab<sup>®</sup>

• Worked Solutions—Provide step-by-step explanations on how to solve select problems using the exact numbers and data that were presented in the problem. Instructors will have access to the Worked Out Solutions in preview and review mode.



- **Reporting Dashboard**—View, analyze, and report learning outcomes clearly and easily. Available via the Gradebook and fully mobile-ready, the Reporting Dashboard presents student performance data at the class, section, and program levels in an accessible, visual manner.



- and effective.
- Mobile Ready—Students and instructors can access multimedia resources and complete assessments right at their fingertips, on any mobile device.



Algorithmic Test Bank—Instructors have the ability to create multiple versions of a test or extra practice for students.



• LMS Integration—Link from any LMS platform to access assignments, rosters, and resources, and synchronize MyLab grades with your LMS gradebook. For students, new direct, single sign-on provides access to all the personalized learning MyLab resources that make studying more efficient



PEARSON

## **College Accounting**

A Practical Approach

This page intentionally left blank

## **College Accounting**

## A Practical Approach

Thirteenth Edition

Chapters 1-25

## **Jeffrey Slater**

North Shore Community College Danvers, Massachusetts

PEARSON

Boston Columbus Indianapolis New York San Francisco Hoboken Amsterdam Cape Town Dubai London Madrid Milan Munich Paris Montréal Toronto Delhi Mexico City São Paulo Sydney Hong Kong Seoul Singapore Taipei Tokyo

## For Matty: More planes and trains For Mia: Losing to you in chess For Sam: Watching you in flag football For Hope: Watching you chase your pugs

Vice President, Business Publishing: Donna Battista Acquisitions Editor: Ellen Geary Editorial Assistant: Christine Donovan Vice President, Product Marketing: Maggie Moylan Director of Marketing, Digital Services and Products: Jeanette Koskinas Senior Product Marketing Manager: Alison Haskins Executive Field Marketing Manager: Lori DeShazo Senior Strategic Marketing Manager: Erin Gardner Team Lead, Program Management: Ashley Santora Program Managers: Erin McDonagh, Nancy Freihofer Team Lead, Project Management: Jeff Holcomb Project Manager: Heather Pagano **Operations Specialist:** Carol Melville Creative Director: Blair Brown Art Director: Jon Boylan

Vice President, Director of Digital Strategy and Assessment: Paul Gentile Manager of Learning Applications: Paul DeLuca Digital Editor: Paul DeLuca Director, Digital Studio: Sacha Laustsen Digital Studio Manager: Diane Lombardo Product Manager: James Bateman Digital Content Team Lead: Noel Lotz Digital Content Project Leads: Martha LaChance, Elizabeth Geary Full-Service Project Management and Composition: Laserwords Interior Designer: Gillian Hall, The Aardvark Group Cover Designer: Joyce Wells, Creative Circle Cover Art: Arcady/Shutterstock and Bubaone/iStockphoto Printer/Binder: Courier Kendallville Cover Printer: Courier Kendallville

**Copyright © 2016, 2013, 2010 by Pearson Education, Inc. or its affiliates.** All Rights Reserved. Manufactured in the United States of America. This publication is protected by copyright, and permission should be obtained from the publisher prior to any prohibited reproduction, storage in a retrieval system, or transmission in any form or by any means, electronic, mechanical, photocopying, recording, or otherwise. For information regarding permissions, request forms, and the appropriate contacts within the Pearson Education Global Rights and Permissions department, please visit www.pearsoned.com/permissions/.

Acknowledgments of third-party content appear on page C-1, which constitutes an extension of this copyright page.

PEARSON, ALWAYS LEARNING, and MYACCOUNTINGLAB® are exclusive trademarks owned by Pearson Education, Inc. or its affiliates in the U.S. and/or other countries.

Unless otherwise indicated herein, any third-party trademarks that may appear in this work are the property of their respective owners, and any references to third-party trademarks, logos, or other trade dress are for demonstrative or descriptive purposes only. Such references are not intended to imply any sponsorship, endorsement, authorization, or promotion of Pearson's products by the owners of such marks, or any relationship between the owner and Pearson Education, Inc. or its affiliates, authors, licensees, or distributors.

Library of Congress Cataloging-in-Publication Data

Slater, Jeffrey
College accounting : a practical approach, chapters 1–25 / Jeffrey Slater. — Thirteenth edition. pages cm
ISBN 978-0-13-379100-6 — ISBN 0-13-379100-9
1. Accounting. I. Title.
HF5636.S6315 2014
657'.044—dc23

2014040768

10 9 8 7 6 5 4 3 2 1



www.pearsonhighered.com

ISBN 10: 0-13-379100-9 ISBN 13: 978-0-13-379100-6

## **Brief Contents**

- **1** Accounting Concepts and Procedures 1
- **2** Debits and Credits: Analyzing and Recording Business Transactions 33
- **3** Beginning the Accounting Cycle 67
- **4** The Accounting Cycle Continued 107
- **5** The Accounting Cycle Completed 145
- **6** Banking Procedures and Control of Cash 201
- 7 Calculating Pay and Recording Payroll Taxes: The Beginning of the Payroll Process 239
- **8** Paying the Payroll, Depositing Payroll Taxes, and Filing the Required Quarterly and Annual Tax Forms: The Conclusion of the Payroll Process 275
- **9** Sales and Cash Receipts 313
- **10** Purchases and Cash Payments 349
- **10A** Appendix: Special Journals with Problem Material 395
  - **11** Preparing a Worksheet for a Merchandise Company 405
  - **12** Completion of the Accounting Cycle for a Merchandise Company 439
  - **13** Accounting for Bad Debts 481
  - **14** Notes Receivable and Notes Payable 505
  - **15** Accounting for Merchandise Inventory 537
  - **16** Accounting for Property, Plant, Equipment, and Intangible Assets 575
  - **17** Partnership 605
  - **18** Corporations: Organizations and Stock 637
  - **19** Corporations: Stock Values, Dividends, Treasury Stocks, and Retained Earnings 669
  - **20** Corporations and Bonds Payable 701
  - 21 Statement of Cash Flows 731
  - **22** Analyzing Financial Statements 757
  - 23 The Voucher System 789
  - **24** Departmental Accounting 811
  - 25 Manufacturing Accounting 833

## Contents

Preface xvii

## **1** Accounting Concepts and Procedures 1

#### Learning Unit 1-1: Accounting, Business, and the

#### Accounting Equation 2

Types of Business Organizations 2 Classifying Business Organizations 3 Definition of Accounting 3 Computer Software and the Bookkeeper 4 The Accounting Equation: Assets, Liabilities, and Equities 4

#### Learning Unit 1-2: The Balance Sheet 7

Points to Remember in Preparing a Balance Sheet 8

#### Learning Unit 1-3: The Accounting Equation Expanded: Revenue, Expenses,

and Withdrawals 9

Revenue 9 Expenses 9 Net Income/Net Loss 9 Withdrawals 9 Expanded Accounting Equation 10

#### Learning Unit 1-4: The Three Financial Statements 14

The Income Statement 14 Points to Remember in Preparing an Income Statement 14 The Statement of Owner's Equity 14 The Balance Sheet 15 Main Elements of the Income Statement, the Statement of Owner's Equity, and the Balance Sheet 15 Demonstration Summary Problem 17 • Blueprint: Financial Statements 20 • Try It! Solutions 20 •

Accounting Coach 22 • Chapter Summary 23 • Discussion Questions and Critical Thinking/Ethical Case, Concept Checks, Exercises, and Problems 25 • Financial Report Problem: Reading the Kellogg's Annual Report 31 • On the Job—Smith Computer Center 32

## 2 Debits and Credits: Analyzing and Recording Business Transactions 33

#### Learning Unit 2-1: The T Account and How to Foot and Balance 34

Balancing an Account 34

Learning Unit 2-2: The Chart of Accounts: Recording Transactions in T Accounts According to Rules of Debits and Credits 35

T Account Entries for Accounting in the Accounting Equation 36 The Transaction Analysis: Five Steps 37 Applying the Transaction Analysis to Mia Wong's Law Practice 38

**Learning Unit 2-3: The Trial Balance and Preparation of Financial Statements** 44 The Trial Balance 45

Preparing Financial Statements 45

Demonstration Summary Problem 47 • Blueprint: Preparing Financial Statements from a Trial Balance 51 • Try It! Solutions 51 • Accounting Coach 53 • Chapter Summary 55 • Discussion Questions and Critical Thinking/Ethical Case, Concept Checks, Exercises, and Problems 56 • Financial Report Problem: Reading the Kellogg's Annual Report 65 • On the Job—Smith Computer Center 65

## **3** Beginning the Accounting Cycle 67

Learning Unit 3-1: Analyzing and Recording Business Transactions into a Journal (Steps 1 and 2 of the Accounting Cycle) 68 The General Journal 68 Learning Unit 3-2: Posting to the Ledger (Step 3 of the Accounting Cycle) 74 Posting 75 Learning Unit 3-3: Preparing the Trial Balance (Step 4 of the Accounting Cycle) 80 What to Do if a Trial Balance Doesn't Balance 81 Some Common Mistakes 82 Making a Correction Before Posting 82 Making a Correction After Posting 83

Correcting an Entry Posted to the Wrong Account 83

Demonstration Summary Problem 85 • Blueprint of First Four Steps of Accounting Cycle 89 • Try It! Solutions 89 • Accounting Coach 91 • Chapter Summary 92 • Discussion Questions and Critical Thinking/Ethical Case, Concept Checks, Exercises, and Problems 93 • Financial Report Problem: Reading the Kellogg's Annual Report 103 • On the Job—Smith Computer Center 103

**SAGE 50 COMPUTER WORKSHOP:** Computerized Accounting Application for Chapter 3 105

QUICKBOOKS® COMPUTER WORKSHOP: Computerized Accounting Application for Chapter 3 106

## **4** The Accounting Cycle Continued 107

#### Learning Unit 4-1: Explaining Adjustments and How to Record Them on a Worksheet 108 The Trial Balance Section 108

The Adjustments Section 108

#### Learning Unit 4-2: The Worksheet (Step 5 of the Accounting Cycle) 117

The Adjusted Trial Balance 117 The Income Statement Section 117 The Balance Sheet Section 117

#### Learning Unit 4-3: The Financial Statements from the Worksheet

(Step 6 of the Accounting Cycle) 120 Preparing the Income Statement 120 Preparing the Statement of Owner's Equity 123 Preparing the Balance Sheet 123

Demonstration Summary Problem 125 • Blueprint of Steps 5 and 6 of the Accounting Cycle 129 • Try It! Solutions 130 • Accounting Coach 132 • Chapter Summary 133 • Discussion Questions and Critical Thinking/Ethical Case, Concept Checks, Exercises, and Problems 134 • Financial Report Problem: Reading the Kellogg's Annual Report 143 • On the Job—Smith Computer Center 143

**SAGE 50 COMPUTER WORKSHOP:** Computerized Accounting Application for Chapter 4 143

QUICKBOOKS COMPUTER WORKSHOP: Computerized Accounting Application for Chapter 4 144

## **5** The Accounting Cycle Completed 145

**Learning Unit 5-1: Adjusting Entries (Step 7 of the Accounting Cycle)** 146 Recording Journal Entries from the Worksheet 146

Learning Unit 5-2: Closing Entries (Step 8 of the Accounting Cycle) 149

How to Journalize Closing Entries 149 Insight into Closing in a Computerized System 157

## Learning Unit 5-3: The Post-Closing Trial Balance (Step 9

#### of the Accounting Cycle) 158

Preparing a Post-Closing Trial Balance 158 The Accounting Cycle Reviewed 159

Demonstration Summary Problem 160 • Blueprint of Closing Process from the Worksheet 169 • Try It! Solutions 170 • Accounting Coach 171 • Chapter Summary 172 • Discussion Questions and Critical Thinking/Ethical Case, Concept Checks, Exercises, and Problems 173 • Financial Report Problem: Reading the Kellogg's Annual Report 183 • On the Job—Smith Computer Center 184

MINI PRACTICE SET: Sousa Realty 184

**SAGE 50 COMPUTER WORKSHOP:** Computerized Accounting Application for Chapter 5 199 **QUICKBOOKS COMPUTER WORKSHOP:** Computerized Accounting Application for Chapter 5 200

## 6 Banking Procedures and Control of Cash 201

#### Learning Unit 6-1: Banking Procedures and Checking Accounts 202

Opening a Checking Account 202 Check Endorsement 203 The Checkbook 206 Monthly Recordkeeping: The Bank's Statement of Account and In-Company Records 208

#### Learning Unit 6-2: The Bank Reconciliation Process 209

Trends in Banking 212

#### Learning Unit 6-3: The Establishment of Petty Cash and Change Funds 216

Setting Up the Petty Cash Fund 217 Making Payments from the Petty Cash Fund 217 How to Replenish the Petty Cash Fund 219 Setting Up a Change Fund and Insight into Cash Short and Over 221 Cash Short and Over 221

Demonstration Summary Problem 223 • Blueprint: A Bank Reconciliation 225 • Try It! Solutions 225 • Accounting Coach 227 • Chapter Summary 229 • Discussion Questions and Critical Thinking/Ethical Case, Concept Checks, Exercises, and Problems 230 • Financial Report Problem: Reading the Kellogg's Annual Report 236 • On the Job—Smith Computer Center 236

## 7 Calculating Pay and Recording Payroll Taxes: The Beginning of the Payroll Process 239

Learning Unit 7-1: Gross Pay, Employee Payroll Tax Deductions for Federal Income Tax Withholding, State Income Tax Withholding, FICA (OASDI, Medicare), and Net Pay 240

Gross Earnings 240 Federal Income Tax Withholding 242 State Income Tax Withholding 244 Other Income Tax Withholding 244 Employee Withholding for FICA Taxes 244 Other Withholdings (Voluntary Deductions) 247 Net Pay 247

Learning Unit 7-2: Preparing a Payroll Register and Maintaining an Employee Earnings Record 248

The Payroll Register 248 The Employee Earnings Record 248

Learning Unit 7-3: Employer Taxes for FICA (OASDI, Medicare), FUTA, SUTA, and Workers' Compensation Insurance 251

Employer Payment for FICA Taxes 251 FUTA and SUTA 251 Workers' Compensation Insurance 252

#### Learning Unit 7-4: The Payroll Register, Employer Tax Liability,

#### and Workers' Compensation Insurance 254

Recording Payroll 254 Recording Payroll Tax Expense 255 Recording Workers' Compensation Expense 255

Demonstration Summary Problem 256 • Blueprint for Recording Transactions in a Payroll Register 259 • Try It! Solutions 260 • Accounting Coach 261 • Chapter Summary 263 • Discussion Questions and Critical Thinking/Ethical Case, Concept Checks, Exercises, and Problems 265 • Financial Report Problem: Reading the Kellogg's Annual Report 273 • On the Job—Smith Computer Center 273

## 8 Paying the Payroll, Depositing Payroll Taxes, and Filing the Required Quarterly and Annual Tax Forms: The Conclusion of the Payroll Process 275

#### Learning Unit 8-1: Payroll and Depositing Taxes 276

Transferring Funds to the Payroll Account and Distributing the Paychecks 276 Depositing Payroll Taxes 277 General Rules for Determining a Depositor Classification 278 General Rules for Depositing Payroll Taxes 279

#### Learning Unit 8-2: Quarterly Reports for Federal and State Governments 280

Form 941 280 Additional Quarterly Requirements 284

#### Learning Unit 8-3: Annual Reports, Forms W-2 and W-3 285

Preparing Form 940 and Remitting Unpaid Liability 285 Preparing Form W-2: Wage and Tax Statement 285 Preparing Form W-3: Transmittal of Income and Tax Statements 288 Other Annual Reporting Requirements 288

Demonstration Summary Problem 290 • Blueprint: Form 941 Tax Deposit Rules 296 • Try It! Solutions 298 • Accounting Coach 299 • Chapter Summary 300 • Discussion Questions and Critical Thinking/Ethical Case, Concept Checks, Exercises, and Problems 302 • Financial Report Problem: Reading the Kellogg's Annual Report 310 • On the Job—Smith Computer Center 310

SAGE 50 COMPUTER WORKSHOP: Computerized Accounting Application for Chapter 8 311

QUICKBOOKS COMPUTER WORKSHOP: Computerized Accounting Application for Chapter 8 312

## **9** Sales and Cash Receipts 313

Learning Unit 9-1: Chou's Toy Shop: Entries for Sales, Sales Discounts, and Sales Returns and Allowances 314

Gross Sales 314 Sales Returns and Allowances 314 Sales Discount 315 Sales Tax Payable 316

Learning Unit 9-2: Subsidiary Ledgers and General Ledger Sales Transactions and Returns 317

Accounts Receivable Subsidiary Ledgers 319 The Credit Memorandum 322 Journalizing, Recording, and Posting the Credit Memorandum 323

Learning Unit 9-3: Cash Receipt Transactions and Preparation of Schedule

#### of Accounts Receivable 324

Schedule of Accounts Receivable 327

Demonstration Summary Problem 328 • Blueprint: Transferring Information from the General Journal 332 • Try It! Solutions 332 • Accounting Coach 335 • Chapter Summary 337 • Discussion Questions and Critical Thinking/Ethical Case, Concept Checks, Exercises, and Problems 338 • Financial Report Problem: Reading the Kellogg's Annual Report 347 • On the Job—Smith Computer Center 347

## **10** Purchases and Cash Payments 349

Learning Unit 10-1: Purchases Transactions, Including Freight 350

Purchases 350

Purchases Returns and Allowances 350

Learning Unit 10-2: Journalizing and Recording Transactions to the Accounts Payable Subsidiary Ledger and Posting to the General Ledger Along with a Debit Memorandum 353

Accounts Payable Subsidiary Ledger 355 Debit Memorandum 358

Learning Unit 10-3: Cash Payments Transactions and Schedules of Accounts Payable 360

Learning Unit 10-4: Journalizing Transactions for a Perpetual

#### Inventory System 363

Introduction to the Merchandise Cycle363What Inventory System Walmart Uses364Recording Merchandise Transactions364

Demonstration Summary Problem 370 • Blueprint: Periodic versus Perpetual Accounts Used for Journal Entries 372 • Try It! Solutions 373 • Accounting Coach 375 • Chapter Summary 377 • Discussion Questions and Critical Thinking/Ethical Case, Concept Checks, Exercises, and Problems 379 • Financial Report Problem: Reading the Kellogg's Annual Report 391 • On the Job—Smith Computer Center 391

SAGE 50 COMPUTER WORKSHOP: Computerized Accounting Application for Chapter 10 392

QUICKBOOKS COMPUTER WORKSHOP: Computerized Accounting Application for Chapter 10 393

## **10A** Appendix: Special Journals with Problem Material 395

#### Demonstration Summary Problem: Periodic Method 395

Journalizing Transactions to Special Journals; Posting to Subsidiary and General Ledger Accounts from Special Journals 395

Appendix A Problems (Assume Periodic Method) 400

Sales and Cash Receipts Journal Using a Perpetual Inventory System for Art's Wholesale Clothing 403

## **11** Preparing a Worksheet for a Merchandise Company 405

Learning Unit 11-1: Adjustments for Merchandise Inventory, Unearned Rent, Supplies Used, Insurance Expired, Depreciation Expense, and Salaries Accrued 406

#### Learning Unit 11-2: Worksheets for Merchandise Companies 409

Demonstration Summary Problem418Blueprint: A Worksheet for a Merchandise Company421Try It! Solutions421Accounting Coach423Chapter Summary424Discussion Questionsand Critical Thinking/Ethical Case, Concept Checks, Exercises, and Problems425Financial Report Problem:Reading the Kellogg's Annual Report434On the Job—Smith Computer Center434

#### Appendix 436

A Worksheet for Art's Wholesale Clothing Co. Using a Perpetual Inventory System 436

## **12** Completion of the Accounting Cycle for a Merchandise Company 439

#### Learning Unit 12-1: Financial Statements for Merchandise Companies 440

The Income Statement 440 Operating Expenses 442 The Balance Sheet 443

#### Learning Unit 12-2: Adjusting and Closing Entries and the Post-Closing Trial Balance for a Merchandise Company 445

Journalizing and Posting Adjusting Entries 445 Journalizing and Posting Closing Entries 449 The Post-Closing Trial Balance 449

#### Learning Unit 12-3: Reversing Entries (Optional Section) 452

Demonstration Summary Problem 453 • Blueprint: Financial Statements 457 • Try It! Solutions 459 • Accounting Coach 461 • Chapter Summary 462 • Discussion Questions and Critical Thinking/Ethical Case, Concept Checks, Exercises, and Problems 463 • Financial Report Problem: Reading the Kellogg's Annual Report 473 • On the Job—Smith Computer Center 474

MINI PRACTICE SET: The Elegant Dress Shop 474

**SAGE 50 COMPUTER WORKSHOP:** Computerized Accounting Application for Chapter 12 479 **QUICKBOOKS COMPUTER WORKSHOP:** Computerized Accounting Application for Chapter 12 479

## **13** Accounting for Bad Debts 481

#### Learning Unit 13-1: Accrual Accounting and Journalizing Bad Debts Transactions 482

Writing Off an Account Deemed Uncollectible 483

#### Learning Unit 13-2: The Allowance Method 484

The Income Statement Approach 484 The Balance Sheet Approach 485

#### Learning Unit 13-3: Writing Off and Recovering Uncollectable Accounts 487

Writing Off an Account Using the Allowance for Doubtful Accounts 487 The Direct Write-Off Method 488

Demonstration Summary Problem 490 • Blueprint: Allowance Method by Income and Balance Sheet Approach 491 • Try It! Solutions 492 • Accounting Coach 493 • Chapter Summary 494 • Discussion Questions and Critical Thinking/Ethical Case, Concept Checks, Exercises, and Problems 496 • Financial Report Problem: Reading the Kellogg's Annual Report 502 • On the Job—Smith Computer Center 503

## **14** Notes Receivable and Notes Payable 505

#### Learning Unit 14-1: Interest Calculations and Determining Maturity Dates on Notes 506 How to Calculate Interest 507

How to Determine Maturity Date 507

#### Learning Unit 14-2: Journalizing Entries to Record Notes 509

Sale of Merchandise on Account 509 Note Due and Paid at Maturity 510 Note Renewed at Maturity 511 Dishonored Note 511 Note Given in Exchange for Equipment Purchased 511

#### Learning Unit 14-3: Journalizing Entries to Discount a Note 513

How to Discount an Interest-Bearing Note Receivable 513 Procedure When a Discounted Note Is Dishonored 515

#### Learning Unit 14-4: Adjustments for Interest Expense and Interest Income 516

Discounting One's Own Note 516 Interest: The Need for Adjustments 517

Demonstration Summary Problem 520 • Blueprint: Notes Payable and Notes Receivable 523 • Try It! Solutions 526 • Accounting Coach 527 • Chapter Summary 529 • Discussion Questions and Critical Thinking/Ethical Case, Concept Checks, Exercises, and Problems 531 • Financial Report Problem: Reading the Kellogg's Annual Report 536 • On the Job—Smith Computer Center 536

## **15** Accounting for Merchandise Inventory 537

**Learning Unit 15-1: Transactions for a Perpetual and Periodic Inventory System 538** Comparison of the Perpetual and Periodic Inventory Systems **541** 

Learning Unit 15-2: Using a Subsidiary Ledger for Inventory; Calculating Cost of Ending Inventory Using a Perpetual System 542

#### Learning Unit 15-3: Inventory Methods to Calculate Ending Inventory

#### in a Periodic System 545

Specific Invoice Method 546 First-In, First-Out Method (FIFO) 547 Last-In, First-Out Method (LIFO) 548 Weighted-Average Method 549 When Can an Inventory Method Be Changed? 549 Items That Should Be Included in the Cost of Inventory 550

#### Learning Unit 15-4: Estimating Ending Inventory by the Retail

#### and Gross Profit Methods 550

Retail Method 551 Gross Profit Method 551

Demonstration Summary Problem 553 • Blueprint: Methods of Determining the Value of Inventory 556 • Try It! Solutions 558 • Accounting Coach 560 • Chapter Summary 562 • Discussion Questions and Critical Thinking/Ethical Case, Concept Checks, Exercises, and Problems 564 • Financial Report Problem: Reading the Kellogg's Annual Report 573 • On the Job—Smith Computer Center 573

SAGE 50 COMPUTER WORKSHOP: Computerized Accounting Application for Chapter 15 573

QUICKBOOKS COMPUTER WORKSHOP: Computerized Accounting Application for Chapter 15 574

## **16** Accounting for Property, Plant, Equipment, and Intangible Assets 575

### Learning Unit 16-1: Calculating Cost of Property, Plant, and Equipment 576

Land and Land Improvements 576 Buildings 577

#### Learning Unit 16-2: Depreciation Methods 577

Straight-Line Method 577 Units-of-Production Method 578 Double Declining-Balance Method 579 Depreciation for Partial Years 579 Depreciation for Tax Purposes: Modified Accelerated Cost Recovery System (MACRS), Including the Tax Act of 1989 580 The Tax Act of 1989 581

#### Learning Unit 16-3: Journalizing Entries for Capital and Revenue Expenditures and Disposal of Plant Assets 582

Capital Expenditures 582 Revenue Expenditures 583 Disposal of Plant Assets 583

Learning Unit 16-4: Transactions for Natural Resources and Intangible Assets 589

Intangible Assets and the Concept of Impairment 589

Demonstration Summary Problem 591 • Blueprint: Key Accounts 592 • Try It! Solutions 593 • Accounting Coach 594 • Chapter Summary 596 • Discussion Questions and Critical Thinking/Ethical Case, Concept Checks, Exercises, and Problems 599 • Financial Report Problem: Reading the Kellogg's Annual Report 604

## 17 Partnership 605

Learning Unit 17-1: Journalizing Entries to Form a Partnership 606

Characteristics of Partnerships 606 Formation of a Partnership 607

Learning Unit 17-2: Journalizing Entries to Record Division of Net Income and Net Loss Among Partners 608

Partnership Financial Statement 611

## Learning Unit 17-3: Journalizing Entries to Record Admissions and Withdrawals

of Partners 612

Admission of a New Partner 612 Recording Permanent Withdrawal of a Partner 614 Recording Permanent Withdrawal When a Partner Takes Assets of Less Value Than Book Equity 615 Recording Permanent Withdrawal When a Partner Takes Assets of Greater Value Than Book Equity 616

#### Learning Unit 17-4: Entries for the Liquidation of a Partnership 617

The Liquidation Process618The Liquidation Process619The Liquidation Process620

Demonstration Summary Problem 622 • Blueprint: Advantages and Disadvantages of a Partnership 624 • Try It! Solutions 624 • Accounting Coach 626 • Chapter Summary 628 • Discussion Questions and Critical Thinking/Ethical Case, Concept Checks, Exercises, and Problems 629 • Financial Report Problem: Reading the Kellogg's Annual Report 635

## **18** Corporations: Organizations and Stock 637

#### Learning Unit 18-1: The Advantages and Disadvantages of the

#### Corporate Structure 638

Advantages of the Corporate Form of Organization 638 Disadvantages of the Corporate Structure 639

#### Learning Unit 18-2: Retained Earnings and Stockholders' Equity 639

Capital Stock 640 Characteristics of Common Stock 640 Characteristics of Preferred Stock 640 Dividends on Common and Preferred Stock 641 Stock Value (for Capital Stock) 641

#### Learning Unit 18-3: Capital Stock Transactions and Calculating Dividends 643

Recording the Sale of Stock That Has Par Value 643 Recording Sale of Stock with No-Par Value and Stated Value 645 Recording Transactions in Which Stock Is Exchanged for Noncash Assets 646 How to Calculate Dividends 647

#### **Learning Unit 18-4:** Journalizing Entries to Record Capital Stock Transactions for a Subscription Plan 649

Stockholders' Equity 651

Demonstration Summary Problem 652 • Blueprint: Source-of-Capital Approach 655 • Try It! Solutions 656 • Accounting Coach 658 • Chapter Summary 660 • Discussion Questions and Critical Thinking/Ethical Case, Concept Checks, Exercises, and Problems 662 • Financial Report Problem: Reading the Kellogg's Annual Report 668

## **19** Corporations: Stock Values, Dividends, Treasury Stocks, and Retained Earnings 669

#### Learning Unit 19-1: Redemption, Market, and Book Value 670

Redemption Value 670 Market Value 670 Book Value per Share 670 Calculating Book Value with Only One Class of Stock 670 Calculating Book Value with Both Preferred and Common Stock 671

#### Learning Unit 19-2: Calculating and Journalizing Dividends 672

Cash Dividends 673 The Stock Dividend 674 Recording a Stock Dividend 674

#### Learning Unit 19-3: Journalizing Treasury Stock Transactions 677

Purchase of Treasury Stock 677 Sale of Treasury Stock 677 Example of Stockholders' Equity with Treasury Stock 678

#### Learning Unit 19-4: Appropriation of Retained Earnings and the Statement of Retained Earnings 679

Preparing the Statement of Retained Earnings 680 Accounting Cycle for a Corporation 680

Demonstration Summary Problem 682 • Blueprint: Legal Capital Approach 685 • Try It! Solutions 685 • Accounting Coach 687 • Chapter Summary 689 • Discussion Questions and Critical Thinking/Ethical Case, Concept Checks, Exercises, and Problems 691 • Financial Report Problem: Reading the Kellogg's Annual Report 699

## **20** Corporations and Bonds Payable 701

#### Learning Unit 20-1: Journalizing Issuance and Interest Payments of Bonds 702

Types of Bonds 702 Stocks versus Bonds 703 Bonds Sold between Interest Dates 704

### Learning Unit 20-2: Journalizing Amortization of Bonds by the

#### Straight-Line Method 705

Recording and Amortizing Bonds Issued at a Discount 706 Recording and Amortizing Bonds Issued at a Premium 708

#### Learning Unit 20-3: Journalizing Amortization of Bonds by the

#### Interest Method 710

Amortizing the Bond Discount by the Interest Method 710 Year-End Adjustment 711 Amortizing the Bond Premium by the Interest Method 712 Year-End Adjustment 712

#### Learning Unit 20-4: Journalizing Bond Sinking Fund Transactions 713

The Bond Sinking Fund 713

Demonstration Summary Problem 715 • Blueprint: Stocks versus Bonds 717 • Try It! Solutions 718 • Accounting Coach 720 • Chapter Summary 722 • Discussion Questions and Critical Thinking/Ethical Case, Concept Checks, Exercises, and Problems 724 • Financial Report Problem: Reading the Kellogg's Annual Report 729

## 21 Statement of Cash Flows 731

#### Usefulness and Layout 732

### Learning Unit 21-1: Preparing a Statement of Cash Flows by the Indirect Method 733

Cash Flows from Operating Activities: Indirect Method 735 Cash Flows from Investing Activities 736 Cash Flows from Financing Activities 736

#### Learning Unit 21-2: Preparing a Statement of Cash Flows

by the Direct Method 738

Demonstration Summary Problem 741 • Blueprint: Statement of Cash Flows 744 • Try It! Solutions 745 • Accounting Coach 747 • Chapter Summary 748 • Discussion Questions and Critical Thinking/Ethical Case, Concept Checks, Exercises, and Problems 749 • Financial Report Problem: Reading the Kellogg's Annual Report 755

## **22** Analyzing Financial Statements 757

#### Learning Unit 22-1: Horizontal and Vertical Analysis of Comparative

Balance Sheets 758

Horizontal Analysis of the Balance Sheet 758 Vertical Analysis of the Balance Sheet 759

#### Learning Unit 22-2: Horizontal and Vertical Analysis of Income Statements 762

Horizontal Analysis of the Income Statement 762 Vertical Analysis of the Income Statement 762 Trend Analysis 763

#### Learning Unit 22-3: Calculate Financial Ratios 764

Liquidity Ratios 764 Asset Management Ratios 765 Debt Management Ratios 766 Profitability Ratios 767

Demonstration Summary Problem 769 • Blueprint: Calculating Financial Ratios 772 • Try It! Solutions 773 • Accounting Coach 774 • Chapter Summary 775 • Discussion Questions and Critical Thinking/Ethical Case, Concept Checks, Exercises, and Problems 776 • Financial Report Problem: Reading the Kellogg's Annual Report 788

## 23 The Voucher System 789

Characteristics of a Voucher System 790

Learning Unit 23-1: Handling Transactions in a Voucher System 791

The Voucher 791 The Voucher Register 792 Unpaid Voucher File 792 Check Register 795 Paid Voucher File 795

#### Learning Unit 23-2: Purchases Returns and Allowances, Partial Payments, and Recording Purchases at Net or Gross in a Voucher System 796

Situation 1: Purchases Returns and Allowances after Voucher Has Been Recorded 796 Situation 2: Partial Payments Planned after Voucher Prepared for Full Amount 796 Recording Purchases at Net Amount 796 Demonstration Summary Problem 798 • Blueprint: Steps to Record and Pay a Liability Using the Voucher System 800 • Try It! Solutions 800 • Accounting Coach 802 • Chapter Summary 803 • Discussion Questions and Critical Thinking/Ethical Case, Concept Checks, Exercises, and Problems 804 • Financial Report Problem: Reading the Kelloga's Annual Report 809

## 24 Departmental Accounting 811

Learning Unit 24-1: The Income Statement Focus on Gross Profit by Departments 812

Learning Unit 24-2: How Operating Expenses Are Broken Down by Departments 813

Departmental Income from Operations 813

Learning Unit 24-3: Contribution Margin on the Income Statement 817

Demonstration Summary Problem 819 • Blueprint: Departmental Accounting 821 • Try It! Solutions 822 • Accounting Coach 823 • Chapter Summary 824 • Discussion Questions and Critical Thinking/Ethical Case, Concept Checks, Exercises, and Problems 825 • Financial Report Problem: Reading the Kellogg's Annual Report 832

## **25** Manufacturing Accounting 833

#### Learning Unit 25-1: Cost of Goods Manufactured and the Income Statement 834

Elements of Manufacturing Cost 834 Manufacturing Inventories 835 Cost of Goods Sold 835

#### Learning Unit 25-2: Journalizing the Flow of Costs for a

#### Manufacturing Company 837

The Accumulation of Manufacturing Costs 837 The Flow of Manufacturing Costs 839

#### Learning Unit 25-3: Preparing a Worksheet for a

#### Manufacturing Company 843

Key Points to Look at on the Worksheet 843 Reports Prepared from the Worksheet 845

Demonstration Summary Problem 847 • Blueprint: Manufacturing Elements 849 • Try It! Solutions 850 • Accounting Coach 851 • Chapter Summary 852 • Discussion Questions and Critical Thinking/Ethical Case, Concept Checks, Exercises, and Problems 853 • Financial Report Problem: Reading the Kellogg's Annual Report 858

#### Glindex I-1

Credits C-1

## Preface

## **NEW TO THIS EDITION**

### All Chapters:

- Found after each Learning Unit, Try It! Interactive questions give students the opportunity to apply the concept they just learned. Linking in the eText will allow students to practice in MyAccountingLab without interrupting their interaction with the eText. Students' performance on the questions creates a precise adaptive study plan in MyAccountingLab for additional practice.
- New discussions of modern accounting techniques and tools bring accounting practice into the 21st century, while still focusing on building basic skills and background knowledge so students can critically understand their practice.
- Updated end-of-chapter problem material gives a fresh opportunity for students and instructors to apply the concepts they have learned.
- New Demonstration Summary Problems for Chapters 6–25 walk students through a sample problem as if they were getting one-on-one help from their instructor.
- New Computer Workshops for QuickBooks and Sage 50 (formerly Peachtree) give students an opportunity to practice in real-world applications.
- New Learning Objectives align with Learning Units for easy class organization and topic coverage.

## SAMPLING OF CHAPTER-SPECIFIC UPDATES

Chapter 1: Accounting Concepts and Procedures

- New discussion in Learning Unit 1-3 of Cash Basis versus Accrual Accounting. This new section reinforces the matching principle as students begin recording transactions into the expanded accounting equation. This discussion sets the framework for the text's use of the Accrual Basis of Accounting.
- New chapter-wide continuing demonstration problem.

Chapter 4: The Accounting Cycle Continued

• New learning unit added to Chapter 4. This new unit focuses on adjustments and how to record them on the worksheet. A step-by-step approach is used to place adjustments on the worksheet. The remainder of the chapter focuses on completion of the worksheet and preparing the financial statements.

Chapter 6: Banking Procedure and Control of Cash

• This chapter provides a fresh look at how technology is changing the banking process. A new focus is on the latest trends in banking and how banking apps provide easy smartphone access to banking. Mobile banking has been completely updated to provide students with the latest technology updates like computerized bank deposits and virtual checks.

**Chapter 7:** Calculating Pay and Recording Payroll Taxes: The Beginning of the Payroll Process

• This chapter takes a new approach to simplifying concepts. All tables, figures and rates have been updated to use the 2014 rates. The chapter also features a new presentation of the payroll register in a much more concise format to enhance student learning.

**Chapter 8:** Paying the Payroll, Depositing Payroll Taxes, and Filing the Required Quarterly and Annual Tax Forms: The Conclusion of the Payroll Process

• New forms are included in this chapter, along with a simplified presentation of tax deposits and new information about FUTA—its new rate and form. This chapter has also been streamlined from the previous edition. Students can more clearly see the relationship of the employee to the employer.

Chapter 16: Accounting for Property, Plant, Equipment, and Intangible Assets

• Updated material introduced for depreciation for tax purpose. References are now made to GDS (General Depreciation System) and ADS (Alternative Depreciation Systems). Emphasis is placed on tax reporting versus financial reporting.

## Visual Walkthrough

## COACHING SUCCESS WITH IN-CHAPTER LEARNING TOOLS

**TRY IT!** Learning Unit 1-1 Record the following transactions into the basic accounting equation:

- Cash + Salon Equipment = Accounts Payable + B. Rey, Capital 1. Bernie Rey invests \$20,000 to open a hair salon company.
- 2. The hair salon company buys new salon equipment for \$10,000, paying \$4,000 down and charging the balance.

Calculate the ending balances.

## **Try It! Interactive Questions**

NEW! Found at the end of each Learning Unit, these questions provide students a chance to check their understanding of key concepts in the unit. Linking in the eText will allow students to practice in MyAccountingLab without interrupting their interaction with the eText. Students' performance on the questions creates a precise adaptive study plan for additional practice.

## Video Solutions

NEW! Found in the eText and MyAccountingLab, the video solutions feature the author walking through the Try It! questions on a white board. Designed to give students detailed help when they need it.

## Coaching Tips

These kernels of advice are short, sweet, and to the point. These tips have been placed strategically throughout the text, where students are known to need a hint or reminder.



## **ACCOUNTING COACH**

CHAPTER

The following Coaching Tips are from Learning Units 1-1 through 1-4. Take the Pre-Game Checkup and use the Check Ngo That is the bottom of the page to see how you are doing. The Accounting Coach provides tips before each Checkup to help you avoid common accounting errors

LU 1-1 Accounting, Business, and the Accounting Equation

#### Pre-Game Tips: After a transaction is recorded in

the accounting equation, the sum of all the assets must equal the total of all the liabilities and owner's equity.

Pre-Game Checkup: Answer true or false to the following statements.

- 1. Capital is cash.
- Accounts Payable is a liability.
  A shift in assets means liabilities will increase.
  Assets Liabilities = Owner's Equity.
- 5. Assets represent what is owned by the business.

#### LU 1-2 The Balance Sheet

#### LU 1-3 The Accounting Equation Expanded: Revenue, Expenses, and Withdrawals

Pre-Game Tips: Revenue is recorded when earned even if cash is not received. Expenses are recorded when they hap-pen (incurred) whether they are paid or to be paid later.

Pre-Game Checkup: Answer true or false to the following statements.

- 1. Revenue is an asset.
- Withdrawals increase owner's equity.
- As expenses go down, owner's equity goes down. An advertising bill incurred but unpaid is recorded as an increase in Advertising Expense and a decrease in a liability.
- 5. Revenue inflows can only be in the form of cash.

#### LU 1-4 The Three Financial Statements

Pre-Game Tips: Net income from the income statement is

### Accounting Coach

Each Learning Unit of the chapter is summarized as a "Pre-Game Tip," for students to review before taking the "Pre-Game Checkup." These True/False questions, created by Jeffrey Slater, the author, challenge the student to apply what's learned in each section and help students focus on the key topics in each chapter.

## **END-OF-CHAPTER PRACTICE MATERIAL**

#### • Chapter Summary

Organized by Learning Objective, the Chapter Summary breaks down the key elements of each objective, and provides easy reference to the key terms.

#### **Chapter Summary**

Here are all the key terms and equations to help you understand the concepts of this chapter and prepare you for your exam. After completing this review, go to MyAccountingLab for more practice opportunities.

MyAccountingLab

	Concepts You Should Know	Key Terms
L01 🍺	<ul> <li>Explain Accounting, Business, and the Accounting Equation</li> <li>In the functions of accounting involve analyzing. recording, classifying, summarizing, reporting, and interpreting financial information.</li> <li>Forms of business organization: <ul> <li>A sole proprietorship is a business owned by one person.</li> <li>A partnership is a business owned by two or more person.</li> <li>A corporation is a business owned by two or members.</li> <li>A conjoration is a business owned by two or members.</li> <li>An LLC is owned by a limited number of members.</li> </ul> </li> <li>The Sarbanes-Oxley Act helps prevent fraud at publicly-held companies.</li> <li>GAAP and IFRS are guidelines established by U.S. (GAAP) and international (IFRS) accounting standard boards.</li> </ul>	Accounting (p. 2) Accounts payable (p. 7) Assets (p. 4) Assets (p. 4) Assets = Liabilities + Owner's Equity (p. 5) Basic accounting equation (p. 5) Bookkeeping (p. 4) Capital (p. 5) Corporation (p. 3) Creditor (p. 5) Equities (p. 5) Corporation (p. 3) Creditor (p. 5) Equities (p. 5) Generally accepted accounting principles (GAAP) (p. 4) International Financial Reporting Standards (IFRS) (p. 4) Liabilities (p. 5) Limited Liability Company (p. 3) Manufacturer (p. 3) Merchandise company (p. 3) Owner's equity (p. 5) Partnership (p. 2) Service company (p. 3) Shift in assets (p. 6) Soel proprietorship (p. 2)
102 🔶	<ul> <li>Prepare a Balance Sheet</li> <li>Assets = Liabilities + Owner's Equity is the basic accounting equation.</li> <li>Liabilities prepresent amounts owed to creditors.</li> <li>Capital does not mean cash.</li> <li>In a shift of assets the composition of assets changes but the total of asset does not change.</li> </ul>	Balance sheet (p. 7) Statement of financial position (p. 7)

CHAPTER 1 Accounting Concepts and Procedures 25

#### **Discussion Questions and Critical Thinking/Ethical Case**


- 1. What are the functions of accounting?
- 2. Define, compare, and contrast sole proprietorships, partnerships, and corporations.
- 3. How are businesses classified?
- 4. How has technology affected the role of the bookkeeper?
- 5. List the three elements of the basic accounting equation.
- 6. Define capital.
- The total of the left-hand side of the accounting equation must equal the total of the right-hand side. True or false? Please explain.
- 8. A balance sheet tells a company where it is going and how well it performs. True or false? Please explain.
- 9. Revenue is an asset. True or false? Please explain.
- 10. Owner's equity is subdivided into what categories?
- 11. A withdrawal is a business expense. True or false? Please explain.

### • Discussion Questions and Critical Thinking/Ethical Cases

The first set of end-of-chapter questions asks students to think critically about what they have just learned. They can be used in class to generate discussion or can be assigned as homework, requiring short essay answers. Selected end-of-chapter problems are designed to be completed with Sage 50 or QuickBooks. All questions are available in MyAccountingLab.

#### Concept Checks

These short exercises can be assigned as homework or discussed in class for difficult topics.



## • Exercises and Problems (Sets A and B)

Each question has been updated in this new edition. Short exercises can be assigned or used in class to focus on building skills. The longer problems give students a chance to do one learning unit at a time or combine many units in one problem. These problems help put the pieces together. They're a great reinforcement of the accounting principles.

## • Financial Report Problem

Students use the 2013 annual financial report of the Kellogg's Company to apply theory and applications completed in the chapter.

## • On the Job Continuing Problem

Students follow the activities of a fictional company, The Smith Computer Center, and then are asked to apply concepts to solve specific accounting problems for the company. Problems can be found in Chapters 1–15 and can be solved manually or by using Sage 50 or QuickBooks.

Go to http://ii Kellogg's 2013 Accounts Paya Into what cate	Kellogg's Annual Report avestor.kelloggs.com/investor 3 Annual Report and find the bible go up or down from 2012 gory does Accounts Payable ccount would make Accounts	balance sheet of to 2013? What fall by rules of	Kellogg's. Did Kellogg's does this change mean? debit and credit? Which	<b>LO2</b> (5 min)
ON TH	<b>IE JOB</b> SMITH CO	MPUTER CEN	TER	MyAccountingLab
The Smith Co	mputer Center created its cha	rt of accounts a	s follows:	L01,2,3 (60 min
	Chart of Accounts as o	of July 1, 201X		
Assets		Revenue		
1000	Cash	4000	Service Revenue	
1020	Accounts Receivable	Expenses		
	Supplies	5010	Advertising Expense	
1030			Rent Expense	
1030 1080	Computer Shop Equipment	5020	Kent Expense	
	Computer Shop Equipment Office Equipment	5020	Utilities Expense	
1080 1090 Liabilities	Office Equipment	5030 5040	Utilities Expense Phone Expense	
1080 1090 Liabilities 2000		5030 5040 5050	Utilities Expense Phone Expense Supplies Expense	
1080 1090 Liabilities 2000 Owner's Equity	Office Equipment Accounts Payable	5030 5040 5050 5060	Utilities Expense Phone Expense Supplies Expense Insurance Expense	
1080 1090 Liabilities 2000	Office Equipment	5030 5040 5050	Utilities Expense Phone Expense Supplies Expense	

- 3. Foot and take the balances of the T accounts where appropriate
- 4. Prepare a trial balance at the end of August.
- 5. From the trial balance, prepare an income statement, statement of owner's

	Sousa Realty			
Est. Time: 5 hours	Reviewing the Accounting Cycle Twice			
	This comprehensive review problem requires you to complete the accounting cycle for Sousa Realty twice. This practice set allows you to review Chapters 1–5 while reinforcing the relationships between all parts of the accounting cycle. By completing two cycles, you will see how the ending September balances in the ledger are used to accumulate data in October. First, look at the chart of accounts for Sousa Realty.			
		Sousa Realty Chart of Accounts		
	Assets	Revenue		
	111 Cash	411 Commissions Earned		
	112 Accounts Receivable	Expenses		
	114 Prepaid Rent	511 Rent Expense		
	115 Office Supplies 512 Salaries Expense			
	121 Office Equipment	513 Gas Expense		

### • Mini Practice Sets

The in-text Sousa Realty Practice Set (Chapter 5) includes actual source documents for each transaction and The Elegant Dress Shop Practice Set (Chapter 12) enable students to complete two cycles of transactions (either manually, with Sage 50 or with QuickBooks).

**S50** 

QB

### Computer Workshops

This book contains seven computer workshops to be completed with Sage 50 and QuickBooks. Detailed step-by-step instructions are available on the Student Download site, and in MyAccountingLab showing students how to take any manual problem from the end of the chapter and solve it using both types of software.

## SAGE 50 COMPUTER WORKSHOP

#### Computerized Accounting Application for Chapter 5

Refresher on using Sage 50 Complete Accounting

Before starting this assignment, you may want to refresh your memory by reading the following PDF documents in the multimedia library of the MyAccountingLab Web site. Remember to choose the PDF document for your version of Sage 50.

- 1. An Introduction to Sage 50
- 2. Correcting Sage 50 Transactions
- Gonteening ouge 50 Transactions
   How to Repeat or Restart a Sage 50 Assignment
   Backing Up and Restoring Your Work in Sage 50
- You also should have completed the following workshops:
- 1. Workshop 1 Atlas Company from Chapter 3
- 2. Workshop 2 Zell Company from Chapter 4

#### Workshop 3:

Accounting Cycle Mini Practice Set

In this workshop, you will complete the September and October accounting cycles for Sousa Realty using Sage 50. Tasks include posting journal entries and adjusting journal entries, printing reports and financial statements, and closing the accounting period.

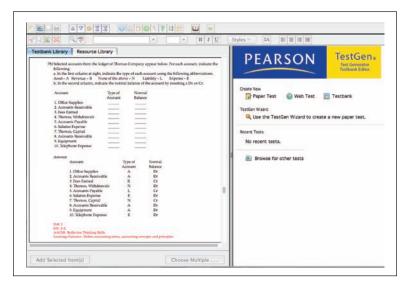
Instructions and the data file for completing this assignment are in the multimedia library of the MyAccountingLab Web site. Open the Workshop 3 Sousa Realty PDF document for your version of Sage 50 and download the Sousa Realty data file for your version of Sage 50.

#### **QUICKBOOKS** COMPUTER WORKSHOP

#### Computerized Accounting Application for Chapter 5

Refresher on using QuickBooks Accountant

## SUPPLEMENTS FOR INSTRUCTORS AND STUDENTS



## • Test Bank


NEW! The Test Bank now includes algorithmic questions. Both objectivebased questions and computational problems are available throughout the over 3,000 questions in the Test Bank.

## • Study Guide and Working Papers

These guides include templates to answer questions that appear in the text, including: Demonstration Summary Problems, Set A and B Exercises, Set A and B Problems, On the Job Continuing Problems, and Mini Practice Sets. Each chapter also includes a Self-Practice Test with solutions. The Working Papers are also available in Excel Format.

### • Solutions Manual

Contains solutions to all end-of-chapter questions.



## • PowerPoint Presentations

The lecture notes provided take students through the learning objectives of the chapter, using art from the text as a guide.

- Instructor PowerPoint Presentations complete with lecture notes
- Student PowerPoint Presentations

## • Instructor's Resource Manual

Each chapter of the manual is organized by Learning Objective, and offers the following resources to instructors:

- Chapter Overview
- Assignment Grid
- Summary
- Key Concepts
- Lecture Outlines

## Student and Instructor Resources

## **FOR STUDENTS**

#### MyAccountingLab

myaccountinglab.com online Homework and Assessment Manager includes:

- Pearson eText
- Student PowerPoint® Presentations
- Data Files
- Accounting Cycle Tutorial
- New! Try It! Videos
- Flash Cards
- Working Papers
- New! Learning Catalytics
- New! Dynamic Study Modules

## **Student Resource Web site:** pearsonhighered.com/slater The Book's Web site contains the following:

- Data Files: Computer Workshop files and Solutions to end-of-chapter QuickBooks and Sage 50 exercises and problems from the text, in the most recent version of each software
- Working Papers: In Excel Format

Students can also purchase a printed Study Guide with Working Papers to accompany the text.

## **FOR INSTRUCTORS**

#### **MyAccountingLab**

myaccountinglab.com online Homework and Assessment Manager

For the instructor's convenience, the instructor resources can be downloaded from the textbook's catalog page (pearsonhighered.com/slater) and MyAccountingLab. Available resources include the following:

- Instructor's Resource Manual
- Solutions Manual
- Test Bank
- PowerPoint Presentations
- Working Papers

This page intentionally left blank

## Acknowledgments

### **REVIEWERS**

Terry Aime, Delgado Community College Cornelia Alsheimer, Santa Barbara City College Barbara Anderson, Yuba County Community College Julia Angel, North Arkansas College Julie Armstrong, St. Clair County Community College Marjorie Ashton, Truckee Meadows Community College Barbara Aue, Santa Barbara City College John Babich, Kankakee Community College Cecil Battiste, Valencia Community College Donald Benoit, Mitchell College Peggy A. Berrier, Ivy Technical State College Michelle Berube, Everest University Becky Beydler, State Fair Community College Anne Bikofsky, College of Westchester Michael Bitting, John A. Logan College David Bland, Cape Fear Community College Suzanne Bradford, Angelina College Beverly Bugay, Tyler Junior College Gary Bumgarner, Mountain Empire Community College Allyson Carmichael, Florence-Darlington Technical College Ricardo Colon, Lamar University Betsy Crane, Victoria College Noel Craven, El Camino College Don Curfman, McHenry County College John Daugherty, Pitt Community College Susan Davis, Green River Community College Michael Discello, Pittsburgh Technical Institute Sylvia Dorsey, Florence-Darlington Technical College Sid Downey, Cochise College Donna Eakman, Great Falls College of Technology Steven Ernest, Baton Rouge Community College John Evanson, Williston State College Marilyn Ewing, Seward County Community College Nancy Fallon, Albertus Magnus College Nicole Fife, Bucks County Community College Brian Fink, Danville Area Community College Paul Fisher, Rogue Community College Carolyn Fitzmorris, Hutchinson Community College Trish Glennon, Central Florida Community College Nancy Goehring, Monterey Peninsula College Jane Goforth, North Seattle Community College Lori Grady, Bucks County Community College Gretchen Graham, Community College of Allegheny County Marina Grau, Houston Community College Mary Jane Green, Des Moines Area Community College Joyce Griffin, Kansas City Kansas Community College

Becky Hancock, El Paso Community College Toni Hartley, Laurel Business Institute Raymond Hartman, Triton Community College Scott Hays, Central Oregon Community College Kathy Hebert, Louisiana Technical College Sueanne Hely, West Kentucky Community & Technical College Maggie Hilgart, Mid-State Technical College Michele Hill, Schoolcraft College Michelle Hoeflich, Elgin Community College Mary Hollars, Vincennes University Donna Jacobs, University of New Mexico-Gallup Judy Jager, Pikes Peak Community College Jane Jones, Mountain Empire Community College Jenny Jones, Central Kentucky Technical College Patrick Jozefowicz, Southwest Wisconsin Technical College Mark Justice, Blue Mountain Community College Dimitriy Kalyagin, Chabot College Nancy Kelly, Middlesex Community College Karen Kettelson, Western Wisconsin Technical College Elizabeth King, Sacramento City College Ken Koerber, Bucks County Community College Elida Kraja, St. Louis Community College David Krug, Johnson County Community College Christy Land, Catawba Valley Community College Ronald Larner, John Wood Community College Lee Leksell, Lake Superior College Lolita Lockett, Florida Community College at Jacksonville Bonnie Malcolm, Southeast Community College Sue Mardock, Colby Community College John Masserwick, Five Towns College Pam Mattson, Tulsa Community College Bonnie Mayer, Lakeshore Technical College Sally McMillin, Katharine Gibbs School John Miller, Metropolitan Community College Susan L. Miller, Delaware County Community College Cora Newcomb, Technical College of Lowcountry Jon Nitschke, Great Falls Technical College Christine Noel, Metropolitan Community College Lorinda Oliver, Vermont Technical College Rukshad Patel, College of DuPage Barbara Pauer, Gateway Technical College Nicholas Peppes, St. Louis Community College Richard Pettit, Mountain View College Lisa Phillips, City College Margaret Pollard, American River College Shirley Powell, Arkansas State University

#### XXVIII ACKNOWLEDGMENTS

Linda Prescott, Hillsborough Community College Claudia Quinn, San Joaquin Delta College Jerry Rhodes, Daymar College Ed Richter, Southeast Technical Institute Alberta Robinson, Indiana Business College Beth Sanders, Hawaii Community College Bob Sanner, Central Community College Debra Schmidt, Cerritos College Karen Scott, Bates Technical College Carolyn Seefer, Diablo Valley College Pamela Shaw, Southwestern Community College Jeri Spinner, Idaho State University Alice Steljes, Illinois Valley Community College Jack Stone, Linn-Benton Community College Carolyn Strauch, Crowder College Rick Street, Spokane Community College Domenico Tavella, Pittsburgh Technical Institute Bill Taylor, Cossatot Community College Mary J. Tobaben, Collin County Community College Ron J. Trucks, Jefferson College Elaine Tuttle, Bellevue Community College Ski Vanderlaan, Delta College Andy Williams, Edmonds Community College Jack Williams, Tulsa Community College

#### Supplement Authors and Invaluable Assistance

Study Guide and Working Papers: Carolyn Streuly, and Barbara Aue, Santa Barbara Community College Solutions Manual: Judith Zander, Grossmont Community College Instructor's Resource Manual: Carolyn Strauch, Crowder College Test Bank: William Jefferson, Metropolitan Community College, and Daniel Kerch, Pennsylvania Highlands Community College PowerPoint Presentations: Erin Dischler, Milwaukee Area Technical College Sage 50/QuickBooks Problems and Computerized Workshops: Terri Brunsdon, CITP, CPA, JD/MT Update of Chapters 7, 8, and Mini Practice Set: The Elegant Dress Shop: Linda Flowers, Houston Community College Text Accuracy Checkers: Becky Beydler, State Fair Community College, Carolyn Streuly Supplement Quality Assurance: Carolyn Streuly, Mary Strayer

## About the Author



Jeff Slater teaches at the North Shore Community College in Danver, Massachusetts, where he was voted Teacher of the Year. Additionally, he has acted as a consultant for the federal office of personnel management, training personnel in government bookkeeping and accounting. Jeff has traveled the country speaking about class retention in Accounting courses.

He has been author or co-author of over ten college textbooks, including the following Pearson titles:

- Basic College Mathematics
- Beginning Algebra
- College Accounting
- Intermediate Algebra
- Prealgebra

Jeff lives with his wife: Shelley, and Golden Doodle: Bernie. He has two children: Abby and Russell, and four grandchildren: Matt, Mia, Sam, and Hope. In his spare time, he enjoys collecting vintage toys and vintage auto parts.

## **IN HIS OWN WORDS**

"Talk to your students, not at them." In my 45 years of teaching I've learned that you need to show students you care about them. I love to take complicated material and break it down into simple steps to enhance learning. I believe in repetition: "Say it once, say it again." Talking about real world examples and how it relates to accounting theory makes the class come alive.

## I WANT TO HEAR FROM YOU

Students know that I love what I do . . . They are my customers and they need to be served in a professional manner. Please e-mail me at jeffslater@aol.com, and I promise to get back to you within 24 hours or less.

This page intentionally left blank

## **College Accounting**

A Practical Approach

This page intentionally left blank

# Accounting Concepts and Procedures

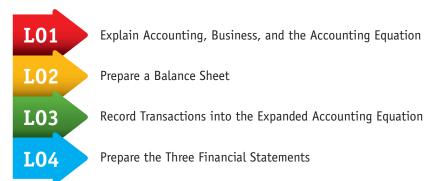


## CHAPTER PREVIEW: THE BIG PICTURE

Pam Sullivan has been searching the Web for the best deal on a Microsoft Surface Pro tablet. She decided the best deal for her was on eBay. She found a manufacturer-refurbished tablet that had an original price of \$695 marked down to \$499. Payment could be made via PayPal using a major credit card or with an electronic check. Pam wondered how eBay could keep track of all of the millions of sales transactions each day. Her accounting professor told her that eBay tracks the sale in its version of a PayPal account called the Revenue account. In this chapter we will see how a company records transactions and communicates its sales to the business world. In 2015 eBay and PayPal will become independent companies.



## **Learning Objectives**



#### **LEARNING UNIT 1-1**



Accounting A system that measures the business's activities in financial terms, provides written reports and financial statements about those activities, and communicates these reports to decision makers and others.

## Accounting, Business, and the Accounting Equation

Companies like eBay have to comply with many federal statutes. The Sarbanes-Oxley Act is a federal statute passed to prevent fraud at publicly-held companies. This act requires a closer look at the internal controls and the accuracy of the financial results of a company.

Accounting is the language of business; it provides information to managers, owners, investors, government agencies, and others inside and outside the organization. Accounting provides answers and insights to questions like these:

- Which computer software will best fit our company?
- Should I invest in Facebook or Apple stock?
- How will increasing fuel costs affect Jet Blue?
- Can Boeing pay its debt obligations?
- What percentage of the Walmart marketing budget is allocated to e-business? How does that percentage compare with that of the competition? What is the overall financial condition of Walmart?

Smaller businesses also need answers to their financial questions:

- At a local Subway, did business increase enough over the last year to warrant hiring a new Sandwich Artist?
- Should a local real estate agency spend more money to design, produce, and send out new brochures in an effort to generate more home listings and sales?
- What role should social media play in the future of business spending?

Accounting is as important to individuals as it is to businesses; it answers questions like these:

- Should I take out a loan to buy a new computer or wait until I can afford to pay cash for it?
- With interest rates fluctuating, would my money work better in a money market or in the stock market?

The accounting process analyzes, records, classifies, summarizes, reports, and interprets financial information for decision makers—whether individuals, small businesses, large corporations, or governmental agencies—in a timely fashion. It is important that students understand the "whys" of this accounting process. Just knowing the mechanics is not enough.

#### **Types of Business Organizations**

The four main categories of business organizations are (1) sole proprietorships, (2) partnerships, (3) corporations, and (4) limited liability companies. Let's define each of them and look at their advantages and disadvantages. This information also appears in Table 1.1, page 3.

**Sole Proprietorship.** A sole proprietorship, such as Jill's Nail Care, is a business that has one owner. That person is both the owner and the manager of the business. An advantage of a sole proprietorship is that the owner makes all the decisions for the business. A disadvantage is that if the business cannot pay its obligations, the business owner must pay them, which means that the owner could lose some or all of his or her personal assets (e.g., house or savings).

Sole proprietorships are easy to form. They end if the business closes or when the owner dies.

**Partnership.** A partnership, such as Hope and Sam, is a form of business ownership that has at least two owners (partners). Each partner acts as an owner of the company, which is an advantage because the partners can share the decision making and the risks of the business usually outlined in a partnership agreement. A disadvantage

**Sole proprietorship** A type of business organization that has one owner. The owner is personally liable for paying the business's debts.

**Partnership** A form of business organization that has at least two owners. The partners usually are personally liable for the partnership's debts.

	Sole Proprietorship (Jill's Nail Care)	Partnerships (Hope and Sam)	Corporation (Facebook)	Limited Liability Companies (LLC)
Ownership	Business owned by one person.	Business owned by more than one person.	Business owned by stockholders.	Business owned by a limited number of members.
Formation	No formal filing or agreement necessary to form.	Requires a partnership agreement to define the terms of partnership.	Requires filing with the state to be recognized.	Requires filing with the state a document called articles of incorporation.
Liability	Owner could lose personal assets to meet obligations of business.	Partners could lose personal assets to meet obligations of partnership.	Limited personal risk. Stockholders' loss is limited to their investment in the company.	Limited personal risk. Members loss is limited to their investment.
Closing	Ends with death of owner or closing of business.	Ends with death of partner or closing of business.	Can continue indefinitely.	May end with death of member.

#### TABLE 1.1 Types of Business Organizations

is that, as in a sole proprietorship, the partners' personal assets could be lost if the partnership cannot meet its obligations.

Partnerships are easy to form. They end when a partner dies or leaves the partnership, or when the partners decide to close the business.

**Corporation.** A corporation, such as Facebook, is a business owned by stockholders. The corporation may have only a few stockholders, or it may have many. The stockholders are not personally liable for the corporation's debts, and they usually do not have input into the business's decisions.

Corporations are more difficult to form than sole proprietorships or partnerships, as the corporation must file with the state in order to gain the protections provided by this form of business. Corporations can exist indefinitely.

**Limited Liability Company (LLC).** A limited liability company, such as the law firm of Battista, Tucker and Sam, LLC, is a business owned by a few members. The members are liable only to the extent of their investment in the firm and, unlike a corporation, have input into the business's decisions. Like corporations, the LLC must file with the state in which it does business in order to gain the liability protection of this form of business.

#### **Classifying Business Organizations**

Whether we are looking at a sole proprietorship, a partnership, or a corporation, the business can be classified by what it does to earn money. Companies are categorized as service, merchandise, or manufacturing businesses.

A limo service is a good example of a service company because it provides a service. The first part of this book focuses on service businesses.

Gap and Pottery Barn sell products. They are called merchandise companies. Merchandise companies can either make their own products or sell products that are made by another supplier. Companies such as Levi Strauss and Company and Ford Motor Company that make their own products are called **manufacturers**. (See Table 1.2, page 4.)

#### **Definition of Accounting**

Accounting (also called the accounting process) is a system that measures the activities of a business in financial terms. It provides reports and financial statements that show how the various transactions the business undertook (e.g., buying and selling goods) affected the business. This accounting process performs the following functions:

- Analyzing: Looking at what happened and how the business was affected.
- Recording: Putting the information into the accounting system.

**Corporation** A type of business organization that is owned by stockholders. Stockholders usually are not personally liable for the corporation's debts.

#### **Limited Liability Company**

A type of business organization that is owned by a few members. Members are only liable to the extent of their investment.

**Service company** Business that provides a service.

#### Merchandise company

Business that makes its own products or buys a product from a manufacturing company to sell to its customers.

**Manufacturer** Business that makes a product and sells it to its customers.

Service Businesses	Merchandise Businesses	Manufacturing Businesses
Jill's Nail Care	Pottery Barn	Hershey's
Facebook	Best Buy	Ford Motor Company
Dr. Wheeler, M.D.	Amazon.com	Toro
Accountemps	Home Depot	Levi Strauss and Company
Langley Landscaping	Gap	Brunswick

TABLE 1.2 Examples of Service, Merchandise, and Manufacturing Businesses

- Classifying: Grouping all the same activities (e.g., all purchases) together.
- Summarizing: Totaling the results.
- Reporting: Issuing the statements that tell the results of the previous functions.
- Interpreting: Examining the statements to determine how the various pieces of information they contain relate to each other.
- **Communication:** Providing the reports and financial statements to people who are interested in the information, such as the business's decision makers, investors, creditors, and government agencies (e.g., the Internal Revenue Service).

As you can see, a lot of people use these reports. A set of procedures and guidelines was developed to make sure that everyone prepares and interprets them the same way. These guidelines are known as generally accepted accounting principles (GAAP). International Financial Reporting Standards (IFRS) are a group of guidelines developed by the International Accounting Standards Board. The United States is considering some changes from GAAP to IFRS. No final decisions will be made until 2017.

Now let's look at the difference between bookkeeping and accounting. Keep in mind that we use the terms *accounting* and the *accounting process* interchangeably.

#### **Computer Software and the Bookkeeper**

Bookkeeping is the recording (record keeping) function of the accounting process. Today, computers are used for routine bookkeeping operations that formerly took weeks or months to complete. This book explains the processes and logical steps behind those operations, giving the reader the hands-on knowledge that a bookkeeper needs even though computers perform many tasks. Bookkeepers today need to be trained to use the latest computer software that is available, including QuickBooks, Excel, and Sage 50.

An accountant takes the bookkeeping records and prepares the financial statements that are used to analyze the company's financial position. Accounting involves many complex activities. Often, it includes the preparation of tax and financial reports, budgeting, and analyses of financial information.

#### The Accounting Equation: Assets, Liabilities, and Equities

Let's begin our study of accounting concepts and procedures by looking at a small business: Mia Wong's law practice. Mia decided to open her practice at the end of August. She consulted her accountant before she made her decision, and he gave her some important information. First, he told her the new business would be considered a separate business entity whose finances had to be kept separate and distinct from Mia's personal finances. The accountant went on to say that all transactions can be analyzed using the basic accounting equation: Assets = Liabilities + Owner's Equity.

Mia had never heard of the basic accounting equation. She listened carefully as the accountant explained the terms used in the equation and how the equation works.

**Assets.** Cash, land, supplies, office equipment, buildings, and other properties of value *owned* by a firm are called **assets**.

#### Generally accepted accounting principles (GAAP) The procedures and guidelines that must be followed

during the accounting process.

#### International Financial Reporting Standards

**(IFRS)** A group of accounting standards and procedures that if adopted by the U.S., could replace GAAP.

**Bookkeeping** The recording function of the accounting process.

**Assets** Properties (resources) of value owned by a business (cash, supplies, equipment, land).

**Equities.** The rights or financial claims to the assets are called equities. Equities belong to those who supply the assets. If you are the only person to supply assets to the firm, you have the sole rights or financial claims to them. For example, if you supply the law firm with \$6,000 in cash and \$8,000 in office equipment, your equity in the firm is \$14,000.

**Relationship between Assets and Equities.** The relationship between assets and equities is

Assets = Equities (Total value of items *owned* by business) (Total claims against the assets)

The total dollar value of the assets of your law firm will be equal to the total dollar value of the financial claims to those assets, that is, equal to the total dollar value of the equities.

The total dollar value is broken down on the left-hand side of the equation to show the specific items of value owned by the business and on the right-hand side to show the types of claims against the assets owned.

**Liabilities.** A firm may have to borrow money to buy more assets; when it does, it *buys assets on account* (buy now, pay later). Suppose the law firm purchases a new computer for \$3,000 on account from Dell, and the company is willing to wait 10 days for payment. The law firm has created a **liability**: an obligation to pay that comes due in the future. Dell is called the **creditor**. This liability—the amount owed to Dell—gives the company the right, or the financial claim, to \$3,000 of the law firm's assets. When Dell is paid, the company's rights to the assets of the law firm will end because the obligation has been paid off.

**Basic Accounting Equation.** To best understand the various claims to a business's assets, accountants divide equities into two parts. The claims of creditors—outside persons or businesses—are labeled *liabilities*. The claim of the business's owner is labeled **owner's equity**. Let's see how the accounting equation looks now.

Assets =

Equities

Liabilities: rights of creditors
 Owner's equity: rights of owner

#### Assets = Liabilities + Owner's Equity

The total value of all the assets of a firm equals the combined total value of the financial claims of the creditors (liabilities) and the claims of the owners (owner's equity). This calculation is known as the **basic accounting equation**. The basic accounting equation provides a basis for understanding the conventional accounting system of a business. The equation records business transactions in a logical and orderly way that shows their impact on the company's assets, liabilities, and owner's equity.

Importance of Creditors. Another way of presenting the basic accounting equation is

Assets – Liabilities = Owner's Equity

This form of the equation stresses the importance of creditors. The owner's rights to the business's assets are determined after the rights of the creditors are subtracted. In other words, creditors have first claim to assets. If a firm has no liabilities—therefore no creditors—the owner has the total rights to assets. Another term for the owner's current investment, or equity, in the business's assets is capital.

As Mia Wong's law firm engages in business transactions (paying bills, serving customers, and so on), changes will take place in the assets, liabilities, and owner's equity (capital). Let's analyze some of these transactions.

**Equities** The rights or financial claims of creditors (liabilities) and owners (owner's equity) who supply the assets to a firm.

**Liabilities** Obligations that come due in the future. Liabilities are the financial rights or claims of creditors to assets.

**Creditor** Someone who has a claim to assets.

**Owner's equity** Rights or financial claims to the assets of a business (in the accounting equation, assets minus liabilities).

**Basic accounting equation** Assets = Liabilities + Owner's Equity.

**Capital** The owner's investment of equity in the company.



In accounting, capital does not mean cash. Capital is the owner's current investment, or equity, in the assets of the business. Transaction A Aug. 28: Mia invests \$6,000 in cash and \$200 of office equipment into the business.

On August 28, Mia withdraws \$6,000 from her personal bank account and deposits the money in the law firm's newly opened bank account. She also invests \$200 of office equipment in the business. She plans to be open for business on September 1. With the help of her accountant, Mia begins to prepare the accounting records for the business. We put this information into the basic accounting equation as follows:

		Assets		= Liabili	ties + Owner's Equity
	Cash	+	Office Equipment	=	Mia Wong, Capital
Transaction	+ \$6,000	+	+ \$200	=	+ \$6,200
				<u>\$6,200 = \$6,200</u>	

Note that the total value of the assets, cash, and office equipment—\$6,200—is equal to the combined total value of liabilities (none, so far) and owner's equity (\$6,200). Remember, Mia has supplied all the cash and office equipment, so she has the sole financial claim to the assets. Note how the heading "Mia Wong, Capital" is written under the owner's equity heading. The \$6,200 is Mia's investment, or equity, in the firm's assets.

Transaction B Aug. 29: Law practice buys office equipment for cash, \$500.

From the initial investment of \$6,000 cash, the law firm buys \$500 worth of office equipment (such as a computer desk), which lasts a long time, whereas supplies (such as pens) tend to be used up relatively quickly.

Supplies One type of asset
acquired by a firm; it has a much
shorter life than equipment.

		Assets		= Liabi	lities + Owner's Equity
	Cash	+	Office Equipment	=	Mia Wong, Capital
Beginning Balance	\$6,000	+	\$200	=	\$6,200
Transaction	-500		+500		
Ending Balance	\$5,500	+	\$700	=	\$6,200
			\$6.	200 = \$6.20	0

**Shift in Assets.** As a result of the last transaction, the law office has less cash but has increased its amount of office equipment. This **shift in assets** indicates that the makeup of the assets has changed, but the total of the assets remains the same.

Suppose you go food shopping at Walmart with \$100 and spend \$60. Now you have two assets, food and money. The composition of your assets has *shifted*—you have more food and less money than you did—but the *total* of the assets has not increased or decreased. The total value of the food, \$60, plus the cash, \$40, is still \$100. When you borrow money from the bank, on the other hand, you increase cash (an asset) and increase liabilities at the same time. This action results in an increase in assets, not just a shift.

An accounting equation can remain in balance even if only one side is updated. The key point to remember is that the left-hand-side total of assets must always equal the right-hand-side total of liabilities and owner's equity.

Transaction C Aug. 30: Law firm buys additional office equipment on account, \$300.

Shift in assets A shift that occurs when the composition of the assets has changed but the total of the assets remains the same. The law firm purchases an additional \$300 worth of chairs and desks from Wilmington Company. Instead of demanding cash right away, Wilmington agrees to deliver the equipment and to allow up to 60 days for the law practice to pay the invoice (bill).

This liability, or obligation to pay in the future, has some interesting effects on the basic accounting equation. Wilmington Company accepts as payment a partial claim against the assets of the law practice. This claim exists until the law firm pays off the bill. This unwritten promise to pay the creditor is a liability called accounts payable.

	As	sets	=	Liabilities	+	<b>Owner's Equity</b>
Cash	+	Office Equipment	=	Accounts Payable	+	Mia Wong, Capital
\$5,500	+	\$700	=			\$6,200
		+300		+\$300		
\$5,500	+	\$1,000	=	\$300	+	\$6,200
\$6,500 = \$6,500						

Accounts payable Amounts owed to creditors that result from the purchase of goods or services on account—a liability.

Beginning Balance Transaction Ending Balance

When this information is analyzed, we can see that the law practice increased what it owes (accounts payable) as well as what it owns (office equipment) by \$300. The law practice gains \$300 in an asset but also takes on an obligation to pay Wilmington Company at a future date.

The owner's equity remains unchanged. This transaction results in an increase of total assets from \$6,200 to \$6,500.

Finally, note that after each transaction the basic accounting equation remains in balance. Now it's your turn to see if you understood what we have covered. This TRY IT! feature will be found after each learning unit. The solutions are at end of the chapter following the blueprint.

TRY IT!

#### Learning Unit 1-1

Record the following transactions into the basic accounting equation:

Cash + Salon Equipment = Accounts Payable + B. Rey, Capital

- **1.** Bernie Rey invests \$20,000 to open a hair salon company.
- 2. The hair salon company buys new salon equipment for \$10,000, paying \$4,000 down and charging the balance.

Calculate the ending balances.

## **The Balance Sheet**

In the first learning unit, the transactions for Mia Wong's law firm were recorded in the accounting equation. The transactions we recorded occurred before the law firm opened for business. A statement called a **balance sheet** or **statement of financial position** can show the financial position of a company before it opened. The balance sheet is a formal statement that presents the information from the ending balances of both sides of the accounting equation. Think of the balance sheet as a snapshot of the business's financial position as of a particular date.

Let's look at the balance sheet of Mia Wong's law practice for August 31, 201X, shown in Figure 1.1, page 8. The figures in the balance sheet come from the ending balances of the accounting equation for the law practice as shown in Learning Unit 1-1.

Note in Figure 1.1 that the assets owned by the law practice appear on the lefthand side and that the liabilities and owner's equity appear on the right-hand side. Both sides equal \$6,500. This *balance* between left and right gives the balance sheet its name. In later chapters we look at other ways to set up a balance sheet.

#### **LEARNING UNIT 1-2**



**Balance sheet** A statement, as of a particular date, that shows the amount of assets owned by a business as well as the amount of claims (liabilities and owner's equity) against these assets. Also known as **statement of financial position**.

#### FIGURE 1.1 The Balance Sheet

ENDING BALANCES	Cash + 0	quipm	ent	= LIABILITIES + OWNE Accounts Payable + Mia Wo Capital = \$300 + \$6,200	ng,		_
	MIA	BA	ALAN	TORNEY-AT-LAW CE SHEET '31, 201X			
Assets		7		Liabilities and Owner's Equity			
Cash	\$ 5	500	00	Liabilities			
Office Equipment	1	000	0 0 🚽	Accounts Payable	\$	3000	0
				Owner's Equity			
				Mia Wong, Capital	6	2000	0
				Total Liabilities and			
Total Assets	\$ 6	500	00	Owner's Equity	\$6	5000	0



The balance sheet shows the company's financial position as of a particular date. (In our example, that date is at the end of August.)

#### Points to Remember in Preparing a Balance Sheet

The Heading. The heading of the balance sheet provides the following information:

- The company name: Mia Wong, Attorney-at-Law
- The name of the statement: Balance Sheet
- The date for which the report is prepared: August 31, 201X

**Use of the Dollar Sign.** Note that the dollar sign is not repeated each time a figure appears. As shown in Figure 1.2, the balance sheet for Mia Wong's law practice, it usually is placed to the left of each column's top figure and to the left of the column's total.

<b>FIGURE 1.2</b>	Partial	Balance	Sheet
-------------------	---------	---------	-------

MIA WONG, ATTORNEY-AT-LAW BALANCE SHEET AUGUST 31, 201X		A single line means the numbers above it
Assets		have been added or subtracted.
Cash	\$550000	
Office Equipment	100000	
Total Assets	\$650000	
		A double line indicates a total.

**Distinguishing the Total.** If you are using a paper ledger, when adding numbers down a column, use a single line above the total and a double line beneath it. A single line means that the numbers above it have been added or subtracted. A double line indicates a total. These rules are the same for all accounting reports. With computer software today, the dollar sign and total are just a click away as the balance sheet's layout is pre-programmed.

The balance sheet gives Mia the information she needs to see the law firm's financial position before it opens for business. This information does not tell her, however, whether the firm made a profit.



#### Learning Unit 1-2

From the following prepare a balance sheet in proper form:

Flynn Company; November 30, 201X; iPads \$4,000; Accounts Payable \$3,000; Pete Flynn, Capital \$9,000; Cash \$8,000

## The Accounting Equation Expanded: Revenue, Expenses, and Withdrawals

As soon as Mia Wong's office opened on September 1, she began performing legal services for her clients and earning revenue for the business. At the same time, as a part of doing business, she incurred various expenses such as rent. Mia's accountant explained there are two types of accounting systems to record business transactions: the **cash basis** system and the **accrual basis** system. In the cash basis system, revenues are recorded when cash is received, and expenses are recorded when cash is paid. Some small businesses use this method, and individuals use the cash basis to do their personal income taxes. In the accrual basis system, revenue transactions are recorded when they are earned (not when money is received), and expenses are recorded when they are incurred (or happen) whether paid in cash or not. The accountant told Mia that she would be using the accrual basis system of accounting because this system matches revenues and expenses in the same time period (not just when cash is paid). Now let's look at how the revenue transaction is recorded for Mia's business.

#### Revenue

A service company earns revenue when it provides services to its clients. Mia's law firm earned revenue when she provided legal services to her clients for legal fees. When revenue is earned, owner's equity is increased. In effect, revenue is a subdivision of owner's equity.

Assets are increased. The increase is in the form of cash if the client pays right away. If the client promises to pay in the future, the increase is called accounts receivable. When revenue is earned, the transaction is recorded as an increase in revenue and an increase in assets (either as cash or as accounts receivable, depending on whether it was paid right away or will be paid in the future).

#### **Expenses**

A business's expenses are the costs the company incurs in carrying on operations in its effort to create revenue. Expenses are also a subdivision of owner's equity; when expenses are incurred, they *decrease* owner's equity. Expenses can be paid for in cash or they can be charged.

#### **Net Income/Net Loss**

When revenue totals more than expenses, net income is the result; when expenses total more than revenue, net loss is the result.

#### Withdrawals

At some point Mia Wong may need to withdraw cash or other assets from the business to pay living or other personal expenses that do not relate to the business. We will record these transactions in an account called withdrawals. Sometimes this account is called the *owner's drawing account*. Withdrawals is a subdivision of owner's equity that records personal expenses not related to the business. Withdrawals decrease owner's equity (see Figure 1.3, page 10).



**Cash basis** An accounting system that records revenue when cash is received and expenses when paid. This system does not match revenues and expenses like in the accrual basis of accounting.

Accrual basis An accounting system that matches revenues when earned with expenses that are incurred.

**Revenue** An amount earned by performing services for customers or selling goods to customers; it can be in the form of cash or accounts receivable. A subdivision of owner's equity: As revenue increases, owner's equity increases.

Accounts receivable An asset that indicates amounts owed by customers.

**Expense** A cost incurred in running a business by consuming goods or services in producing revenue. A subdivision of owner's equity.

Net income When revenue totals more than expenses, the result is net income.

**Net loss** When expenses total more than revenue, the result is net loss.

Withdrawals A subdivision of owner's equity that records money or other assets an owner withdraws from a business for personal use.